





### **Features**

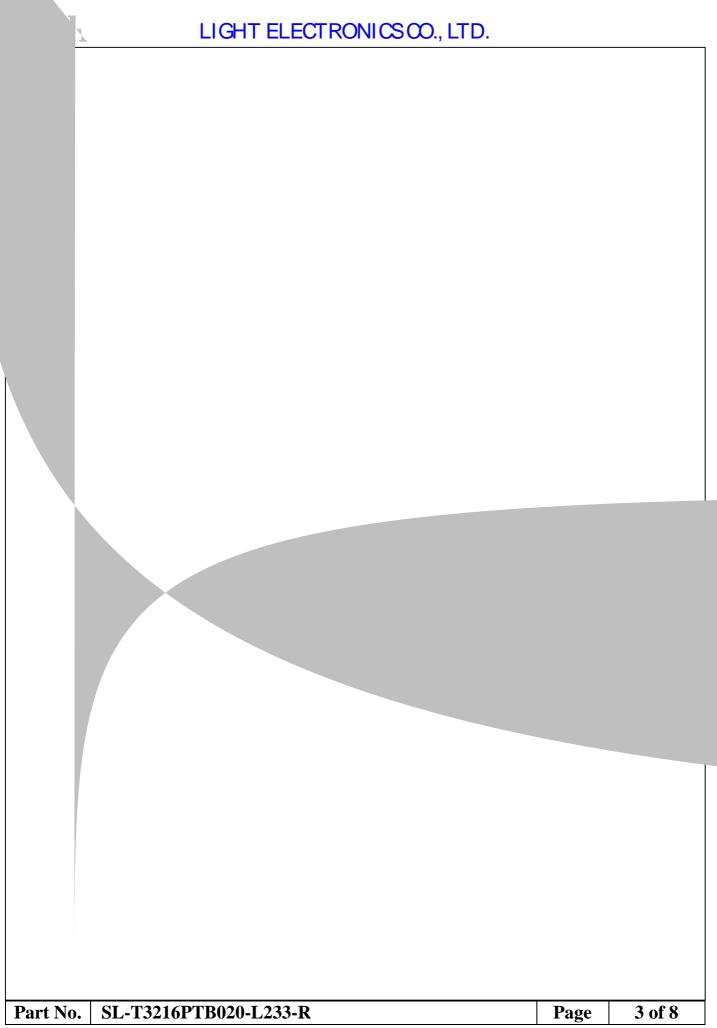
Pb free product—RoHS compliant Low power consumption, High efficiency Reliable and rugged Long life – solid state reliability Fast response time High photo sensitivity

## Package Dimension

#### **Notes:**

1. All dimensions are in millimeters.

2.





## LIGHT ELECTRONICS CO., LTD.



### Electrical Optical Characteristics at Ta=25

Parameter	Symbol	Min.	Тур.	Max.	Unit	Test Condition
	0.5	780		1100	nm	
	P		940		nm	
Collector-Emitter Breakdown Voltage	$\mathrm{BV}_{\mathrm{CEO}}$	30			V	I <sub>C</sub> =0.1mA Ee=0mW/cm2
Emitter-Collector Breakdown Voltage	$\mathrm{BV}_{\mathrm{ECO}}$	5			V	I <sub>E</sub> =0.1mA Ee=0mW/cm2
Collector-Emitter Saturation Voltage	$V_{\text{CE(SAT)}}$			0.4	V	I <sub>C</sub> =0.1mA Ee=1mW/cm2
						$V_{CE}=5V$ $I_{C}=1 \text{ mA}$
Viewing Angle	1/2		50		Deg.	R <sub>L</sub> =1000
Collector Dark Current	I <sub>CEO</sub>			100	nA	V <sub>CE</sub> =10V Ee=0mW/cm2
On State Collector Current	$I_{C(ON)}$	1.0			mA	V <sub>CE</sub> =5V Ee=1mW/cm2

#### **Note:**

 $_{\mbox{\scriptsize 1/2}}$  is the off-axis angle at which the  $I_{C(ON)}$  is half the axial  $I_{C(ON)}.$ 

2. The  $I_{C(ON)}$  guarantee should be added  $\pm 15\%$  tolerance.

Part No.	SL-T3216PTB020-L233-R	Page	4 of 8
Part No.	SL-T3216PTB020-L233-R	Page	4 of

# $LIGHT \; ELECTRONICS \; C\!CO., LTD. \\$





# LIGHT ELECTRONICS CO., LTD.

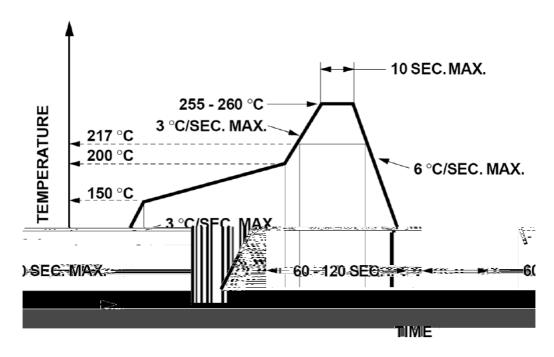


Carrier Tape Specifications		
<b>Note:</b> Tolerance unless mentioned is $\pm 0.1$ mm; Unit = mm		
Moisture Resistant Packaging		
gar.		
D. AN. GY FERRAL (DEPOSES Y 222 D	<b> </b>	<b>—</b> 00
Part No.   SL-T3216PTB020-L233-R	Page	7 of 8





### Suggest IR Reflow Condition For Lead Free



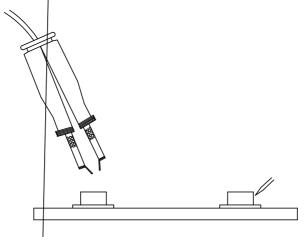
- 1. Reflow soldering should not be done more than two times.
- 2. When soldering, do not put stress on the LEDs during heating.

### Soldering iron

- 1. When hand soldering, the temperature of the iron must less than 300°C for 3 seconds.
- 2. The hand solder should be done only once.

### Repairing

Repair should not be done after the LEDs have been soldered. When repairing is unavoidable, a double-head soldering iron should be used (as below figure). It should be confirmed beforehand whether the characteristics of LEDs will or will not be damaged by repairing.



Part No. | SL-T3216PTB020-L233-R | Page | 8 of 8