



SL-T3216I RC020-L233 DATA SHEET

 SPEC. NO.
 :
 SZ20060503

 DATE
 :
 2020/06/05


 REV.
 :
 A/0

Approved By:

Checked By:

Prepared By:

Part No.	SL-T3216IRC020-L233	Page	1 of 8







Absolute Maximum Ratings at Ta=25

Parameter	MAX.	Unit	
Power Dissipation	75	mW	
Continuous Forward Current	40	mA	
Peak Forward Current ^{*2}	400	mA	
Reverse Voltage	5	V	
Electrostatic Discharge (HBM) ^{*3}	2000	V	
Moisture Sensitivity Level ^{*1}	4		
Operating Temperature	-40 to + 85		
Storage Temperature	-40 to +100		
Reflow Condition	260 MAX for 10 Seconds		

1. Storage and operating:

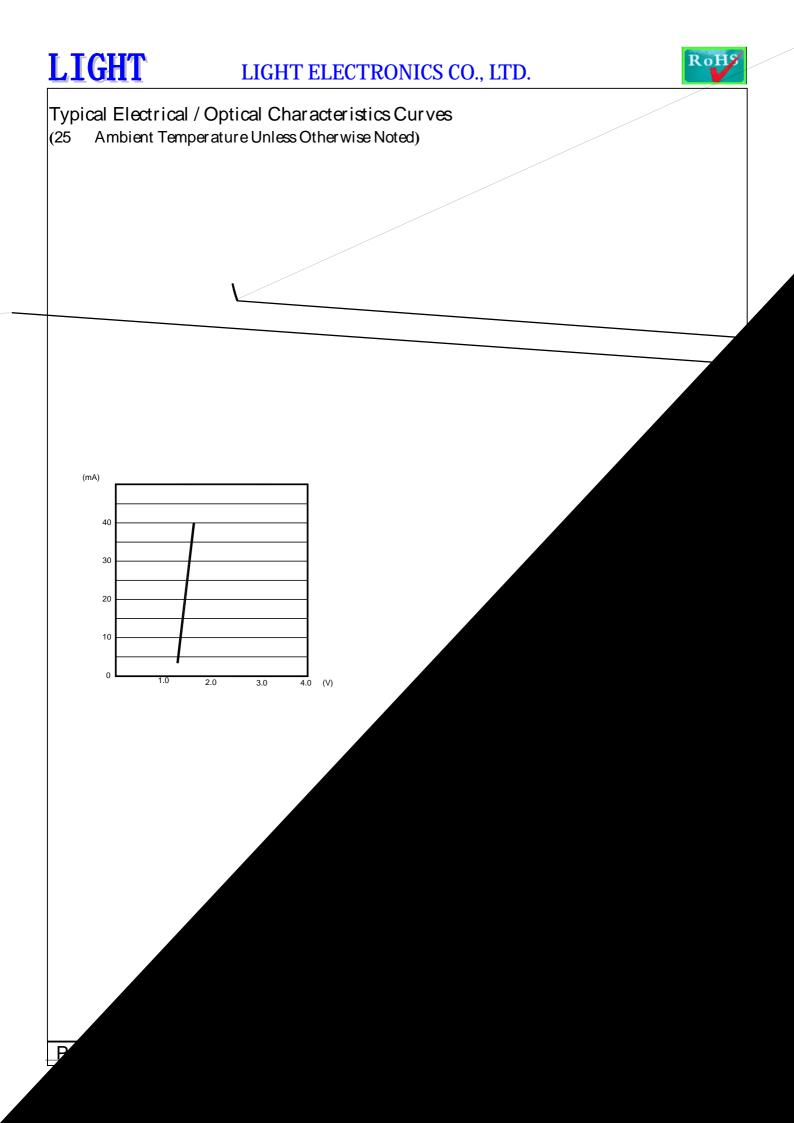
- (1). Storage requirements before vacuum bag opened: Temperature<30 , Humidity<65%RH;
- (2). Check air leakage and vacuum bag damage before opened. If there is any issue found, check the humidity indicator card immediately after bag opened:
 - a. If color changes on "10% circle" of the humidity indicator card only and not the circles of 20% and above, components can be used without additional handling;
 - b. If color changes on both 10% and 20% circles but not the circles of 30% and above, components must be dehumidified according to the conditions of bullet (5);
 - c. If color changes on 10%, 20%, and 30% circle or above, the product should be returned to the supplier for high temperature dehumidification;
- (3). After bag opened, manual soldering or reflow process must follow the following requirements:
 - a. Complete soldering / reflow within 72 hours;
 - b. Requirements of working environment: Temperature<30 , Humidity<60%RH;
- (4). If the working condition is outside (3)a requirement, the components must be dehumidified according to the conditions of bullet (5);
- (5). Low temperature dehumidification: temperature 60-65 , at least 24 hours;
- (6). Shelf life: 180 days. If it's over 180 days from the production date on the package label, the components must be dehumidified according to the condition of bullet (5). If customer is unable to dehumidify, return components to LIGHT for dehumidification.
- 2. Peak Forward Current:


Condition for is IFP pulse: Pulse Width 100 µs and duty 1%.

3. Caution in ESD:

Static Electricity and surge damages the LED. It is recommend to use a wrist band or anti-electrostatic glove when handling the LED. All devices, equipment and machinery must be properly grounded.

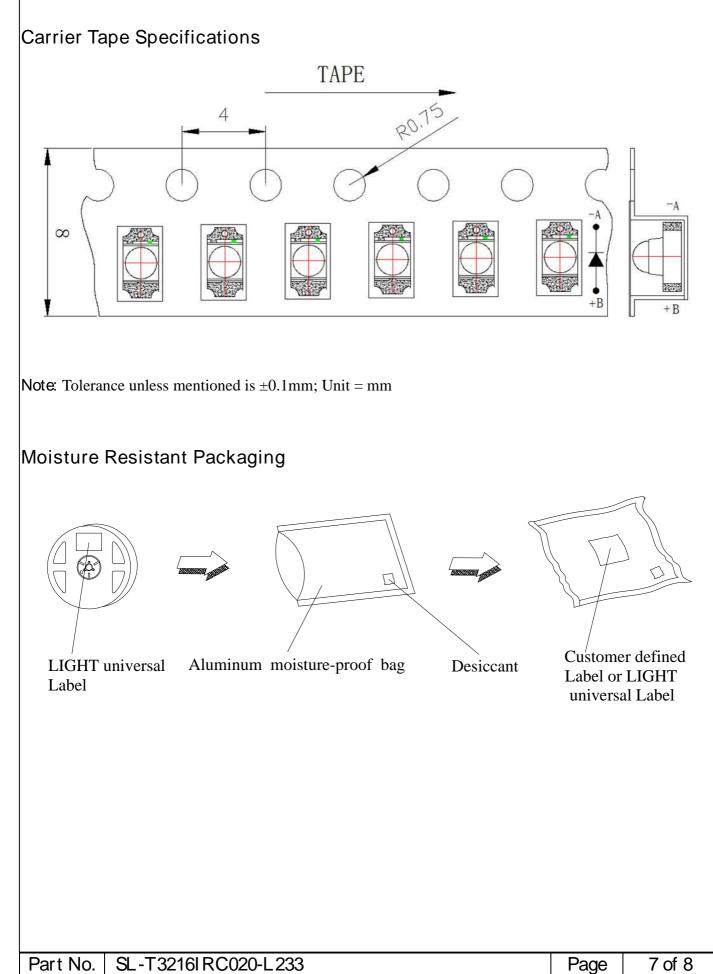












,T

Part No. S	SL-T32161 RC020-L 233	Page	8 of 8